## **Medical workforce**

SNAPSHOT AS AT 30 JUNE 2023

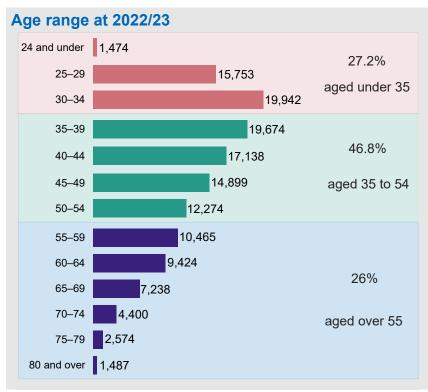


## 132,366 registered medical practitioners in Australia<sup>1</sup>

15.7% of regulated health practitioner workforce

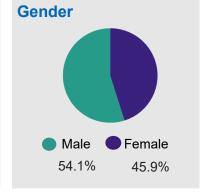
500.1 medical practitioners per 100,000 head of population<sup>2</sup>

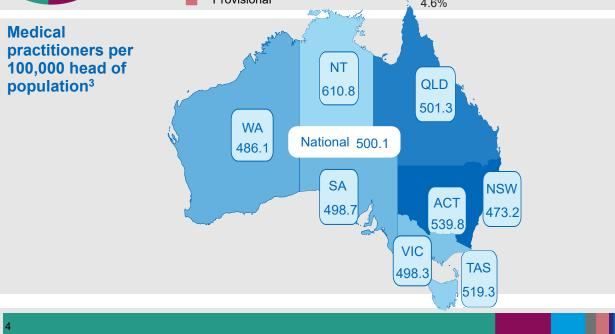






45.8 years



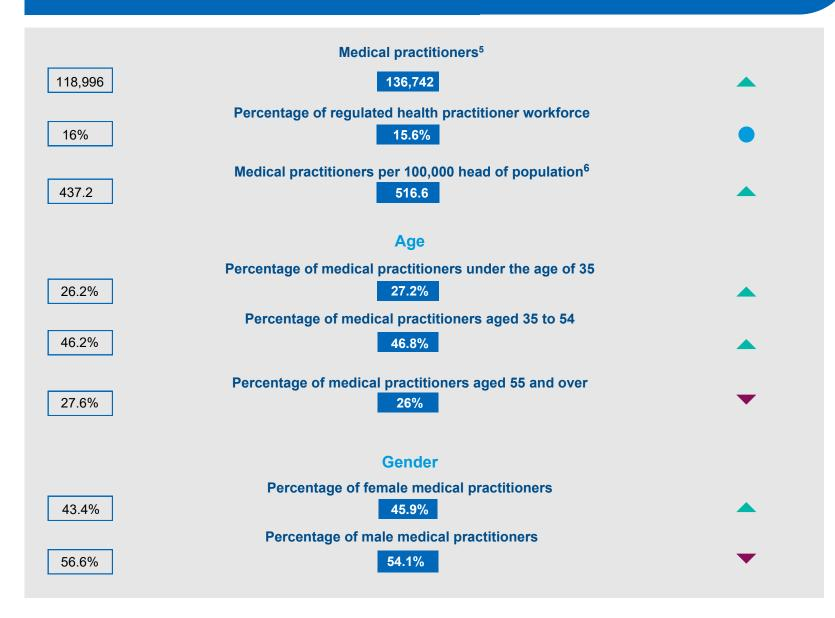


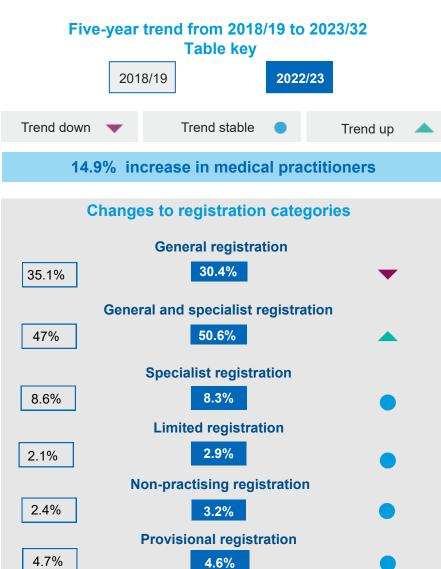


- 1. Excludes non-practising registrants, unless otherwise stated.
- 2. Based on Australian Bureau of Statistics population data as at March 2023.
- 3. See Footnote 2.
- 4. Remoteness data excludes practitioners who do not provide a valid postcode for principal place of practice (PPP).

## **Medical workforce**

FIVE-YEAR TREND FROM 2018/19 TO 2022/23





- 5. Includes non-practising practitioners.
- 6. See Footnote 5.

## **Medical workforce**

FIVE-YEAR TREND FROM 2018/19 TO 2022/23



Changes to workforce across remoteness areas <sup>8</sup>		
	Metropolitan	
92,349	105,578	+14.3% 📥
	Regional	
9,558	11,911	+24.6% 📥
	Large rural	
6,118	7,389	+20.8%
	Medium rural	
2,135	2,416	+13.2% 🔼
	Small rural	
2,350	2,729	+16.1% 📥
	Remote	
800	943	+17.9% 📤
	Very remote	
281	341	+21.4% 📥

<sup>7.</sup> Excludes practitioners who do not have a PPP in Australia recorded on the public register. These practitioners usually reside overseas or have not provided a valid PPP.

<sup>8.</sup> See Footnote 7.