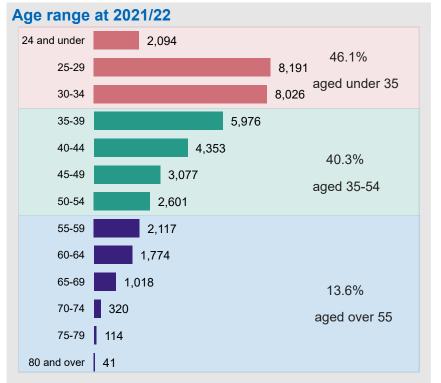
### Physiotherapy now

A snapshot as at 30 June 2022

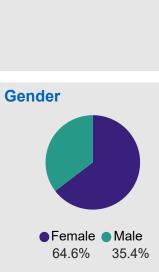
#### Workforce at a glance

- 39,702 registered physiotherapists in Australia<sup>1</sup>
  - 316 physiotherapists on the pandemic response sub-register
- 40,018 physiotherapists in total
- 4.8% of regulated health practitioner workforce
- 147.7 physiotherapists per 100,000 head of population

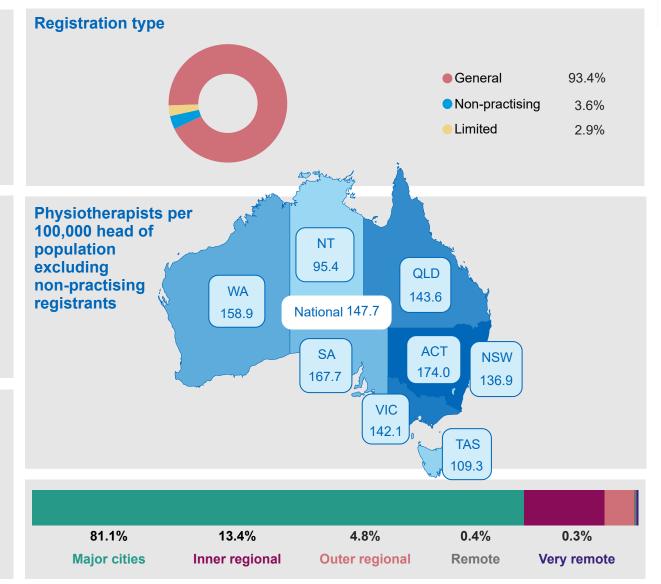


Average age (mean)

38.8 years



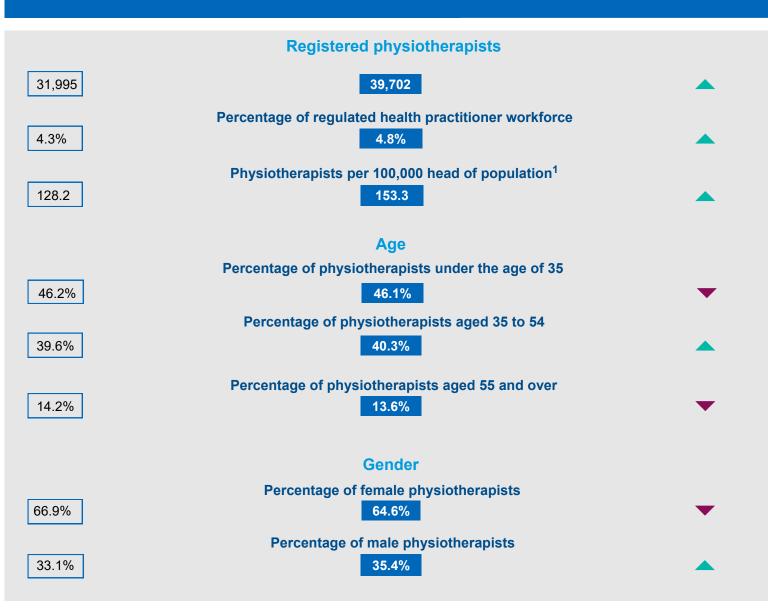




1. Excludes non-practising registrants and those on the pandemic sub-register, unless otherwise stated.

## Physiotherapy now

Five year trend from 2017/18 to 2021/22

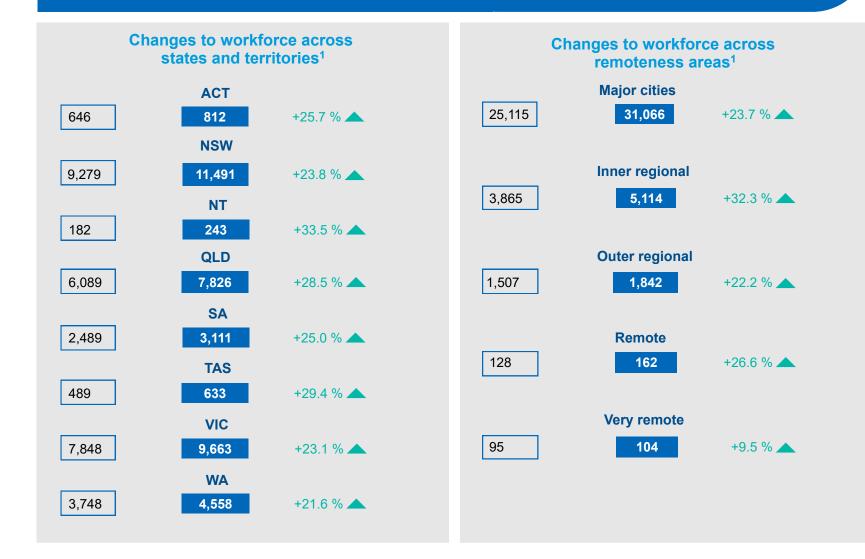


# Five year trend from 2017/18 to 2021/22 **Table key** 2021/22 2017/18 Trend down Trend stable Trend up $\mathbf{\nabla}$ 24.1% increase in registered physiotherapists **Changes to registration categories General registration** 95.0% 93.4% **Limited registration** 1.5% 2.9% Non-practising registration 3.5% 3.6%

1. Includes non-practising practitioners.

### Physiotherapy now

Five year trend from 2017/18 to 2021/22



1. Excludes practitioners who do not have an Australian Principal Place of Practice (PPP) recorded on the register - usually because they are residing overseas or have not provided a valid PPP.