AHPRA Performance Report

Western Australia

October-December 2018

AHPRA

riginal and Torres Strait Oc der health practice Og nese medicine Ost ropractic Ost trail Phy lical adiation practice Post sing and Midwlfery Psy

Occupational therap Optometry Dateopathy tharmacy thysiotherapy loaliatry tychology

Australian Health Practitioner Regulation Agency

Contents

Contents	2
Introduction	3
Registration management	4
Registrants	4
Applications for registration	5
Notifications management	6
Volume of notifications	7
Interim actions	8
Acceptance	10
Assessment	12
Investigation	14
Health assessment	16
Performance assessment	18
Panel hearing	20
Tribunal hearing	22
Statutory offence management	23
Monitoring and compliance management	25

Introduction

The Australian Health Practitioner Regulation Agency (AHPRA) works with the National Boards of 14 health professions to protect the public by regulating health practitioners efficiently and effectively in the public interest to facilitate access to safer healthcare. We believe in the importance of reporting regularly on our performance. This aims to provide clear information about what we do and how well we do it and to help us to continue to improve our services. Further information about our work is available at www.ahpra.gov.au.

What does this report cover?

This quarterly performance report summarises data for each state and territory over a three month period. It covers our main areas of activity – managing registration, managing notifications and offences against the National Law, and monitoring health practitioners and students with restrictions on their registration. Wherever possible, data for each state or territory are shown as a percentage of national activity.

The report is divided into sections. Section One covers data on registration management. Section Two covers data on notifications management. Section Three covers data on statutory offences. Section Four covers data on monitoring of practitioners with restrictions in their registration.

Data for each state and territory are reported in terms of the principal place of practice of a registered health practitioner. Each registered health practitioner must nominate a principal place of practice. This appears on the national register.

As this is a report of the performance of AHPRA and the National Boards, national activity data for notifications does not include matters managed in NSW. Notifications arising in NSW are managed by the relevant Health Professional Council and the Health Care Complaints Commission. All national notifications data in this report excludes matters managed in NSW.

From 1 July 2014, all complaints about Queensland health practitioners are made to Office of the Health Ombudsman. The Health Ombudsman takes responsibility for certain complaints, including serious complaints relating to the health, conduct and performance of health practitioners, The Health Ombudsman determines which complaints go to AHPRA and the National Boards after assessing their severity. This report only includes data about matters which have been referred by the Health Ombudsman. It does not include data about matters managed by the Office of the Health Ombudsman in Queensland.

How to use this report

The data presented in this report can be used to compare data reported within each state and territory to national activity. It can provide data for research and enable triangulation with other data sources.

AHPRA's reporting of its activity and performance is evolving. We welcome any feedback about our performance and our reporting approach. Your contribution can help ensure the continued value of our future reports. You can provide feedback by email: <u>reportingfeedback@ahpra.gov.au</u>.

Registration management

Practitioners in 14 health professions are registered by AHPRA across Australia. Information about the registration status of registered health practitioners is available through the online register at http://www.ahpra.gov.au/Registered health practitioners is available through the online register at http://www.ahpra.gov.au/Registers-of-Practitioners

Registration is not conferred automatically – people must apply for registration and renew it each year. The requirements of registration vary between professions, but in general health practitioners must hold appropriate qualifications, be of good character, practise to certain standards, hold appropriate insurance and undertake continuing professional development.

Registration is conferred by the National Board of each health profession (see Table 1 for list of health professions). The National Boards are supported by AHPRA in their work to set professional standards and protect public safety.

AHPRA maintains a free online register of all registered health practitioners at <u>www.ahpra.gov.au</u>.

Registrants

The number of health professionals registered at the end of the latest quarter is shown in Table 1

Table 1: Total number of registrants, by profession

Profession	ACT	NSW	NT	QLD	SA	TAS	VIC	WA	No PPP	National (incl NSW)
Aboriginal and Torres Strait Islander Health Practitioner	3	140	232	128	51	3	25	125		707
Chinese Medicine Practitioner	69	2,007	11	893	189	37	1,326	265	136	4,933
Chiropractor	73	1,824	27	878	379	55	1,465	641	180	5,522
Dental Practitioner	427	7,105	167	4,780	1,943	405	5,516	2,729	642	23,714
Medical Practitioner	2,115	34,949	1,366	22,941	8,206	2,417	28,150	11,407	3,024	114,575
Medical Radiation Practitioner	285	5,511	124	3,458	1,283	337	4,091	1,402	284	16,775
Midwife	170	1,226	85	1,134	646	31	1,381	444	197	5,314
Nurse	5,889	100,515	4,039	74,848	31,383	8,839	98,048	36,344	10,682	370,587
Nurse and Midwife	506	7,637	483	5,630	1,827	614	7,383	2,804	299	27,183
Occupational Therapist	380	6,103	193	4,352	1,671	320	5,662	2,991	361	22,033
Optometrist	87	1,873	33	1,128	328	107	1,514	436	169	5,675
Osteopath	41	585	3	226	38	48	1,450	65	56	2,512
Paramedicine	140	2,317	115	2,711	824	245	3,746	531	45	10,674
Pharmacist	610	9,527	253	6,237	2,204	778	8,035	3,289	632	31,565
Physiotherapist	663	9,512	197	6,310	2,540	511	8,112	3,879	1,464	33,188
Podiatrist	71	1,452	24	925	457	115	1,667	470	62	5,243
Psychologist	969	11,998	226	6,595	1,790	635	10,046	3,809	635	36,703
Total	12,498	204,281	7,578	143,174	55,759	15,497	187,617	71,631	18,868	716,903

Note:

Registered health practitioners must nominate their principal place of practice in Australia, known as their PPP. This

information appears in the online register. Practitioners who do not have a PPP have typically maintained their registration in Australia but are not currently in Australia.

Applications for registration

People who are becoming registered for the first time in Australia, or those who are re-registering after a period of absence, must make an application for registration and demonstrate that they meet the requirements. AHPRA is able to approve registration on behalf of the National Boards if the applications are straightforward.

If the applications are complex, they go to the appropriate National Board delegate for consideration.

Table 2 shows the number of new applications for registration finalised in the latest quarter, by profession.

There are a number of possible outcomes for a health practitioner applying for registration. While the majority of applicants have their applications approved, some applications are refused because the required standards are not met. Applicants can be registered, but in a type of registration different to that which they applied for. They can also have their application approved with conditions – for example, some practitioners will be required to practise under supervision for an initial period. In some cases, applicants withdraw their application.

Table 3 shows the outcome of new applications finalised in the latest quarter.

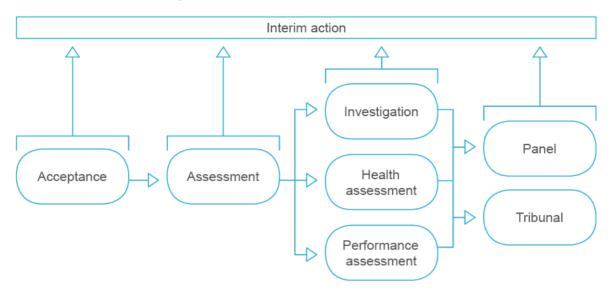
Table 2: Applications for registrationfinalised, by profession

Profession	WA	National (incl NSW)	% of national
Aboriginal and Torres Strait Islander Health Practitioner	8	32	25%
Chinese Medicine Practitioner	1	116	<1%
Chiropractor	3	113	3%
Dental Practitioner	44	641	7%
Medical Practitioner	643	6,189	10%
Medical Radiation Practitioner	35	485	7%
Midwife	17	369	5%
Nurse	587	9,380	6%
Occupational Therapist	84	984	9%
Optometrist	3	91	3%
Osteopath	1	134	<1%
Paramedicine	532	10,701	5%
Pharmacist	88	895	10%
Physiotherapist	183	1,241	15%
Podiatrist	10	88	11%
Psychologist	65	498	13%
Not yet coded*		0	
Total	2,304	31,957	7%

Table 3: Applications for registration finalised,by outcome

Outcome	WA	National (incl NSW)	% of national
Register	2,167	29,632	7%
Register with conditions	32	278	12%
Register in type other than applied for		19	0%
Register in type other than applied for subject to conditions		12	0%
Refuse Application	39	1,192	3%
Withdrawn	59	778	8%
Other	7	46	15%
Total	2,304	31,957	7%

Notifications management



Anyone can make a complaint about a registered health practitioner's <u>health, performance or conduct</u>. This is called a 'notification' because AHPRA and the National Boards are 'notified' about concerns or complaints. Queensland is an exception – it uses the term 'complaint'. Notifications are made to AHPRA, which manages them to a certain point on behalf of the National Boards.

Once a notification has been received we need to decide whether we can accept it. In order for us to be able to accept the notification, it must relate to a health practitioner or student registered by the Board and relate to a matter that is a ground for a notification. In consultation with the health complaints entity, we will also consider whether it could also be made to a health complaints entity. A list of the health complaints entities in each state and territory is outlined later in the report in Table 10.

When accepting a notification and in every other step of our processes, we consider whether there is a serious risk to the public that requires us to take interim action to protect the public. (This is known as immediate action in the National Law).

If the notification is found to be a matter that AHPRA and National Boards could deal with, we assess it and decide what we should do with it. Assessment can lead to a range of actions, including:

- a decision to take no further action
- a decision to caution the practitioner
- a decision to accept an undertaking from the practitioner
- a decision to impose conditions on the practitioner's registration
- a decision to pass the notification to a health complaints entity.

The assessment can also result in a decision to take further actions, such as:

- further investigation of the matter
- a health assessment
- a performance assessment
- a referral to a panel
- a referral to a tribunal.

Volume of notifications

Table 4 shows the number of notifications received in the latest quarter, by profession.

Table 5 shows the number of notifications closed in the latest quarter, by profession.

Table 4: Notifications received, by profession

Profession	WA	National	% of national
Aboriginal and Torres Strait Islander Health Practitioner			
Chinese Medicine Practitioner		11	0%
Chiropractor	2	13	15%
Dental Practitioner	31	149	21%
Medical Practitioner	145	1,071	14%
Medical Radiation Practitioner	1	8	13%
Midwife	2	15	13%
Nurse	49	408	12%
Occupational Therapist		9	0%
Optometrist	1	8	13%
Osteopath		7	0%
Paramedicine		1	0%
Pharmacist	17	84	20%
Physiotherapist	2	27	7%
Podiatrist	2	12	17%
Psychologist	21	106	20%
Not yet coded*	5	20	25%
Total	278	1,949	14%

Profession	WA	National	% of national
Aboriginal and Torres Strait Islander Health Practitioner			
Chinese Medicine Practitioner		11	0%
Chiropractor	5	24	21%
Dental Practitioner	17	145	12%
Medical Practitioner	116	1,097	11%
Medical Radiation Practitioner		8	0%
Midwife	3	21	14%
Nurse	60	454	13%
Occupational Therapist		11	0%
Optometrist	2	9	22%
Osteopath		7	0%
Paramedicine			
Pharmacist	16	130	12%
Physiotherapist	1	21	5%
Podiatrist	1	16	6%
Psychologist	12	118	10%
Not yet coded*	1	7	14%
Total	234	2,079	11%

Note: *This report provides a snapshot of a point in time. Details of the notification may not have been entered into the system or were not available at that time.

At any time, there are notifications at different stages. Table 6 shows the number of open notifications at each stage of the process, as at the end of the latest quarter.

AHPRA aims to reduce the number of open notifications in a timely way. Table 7 shows the change in the number of open notifications over the latest quarter.

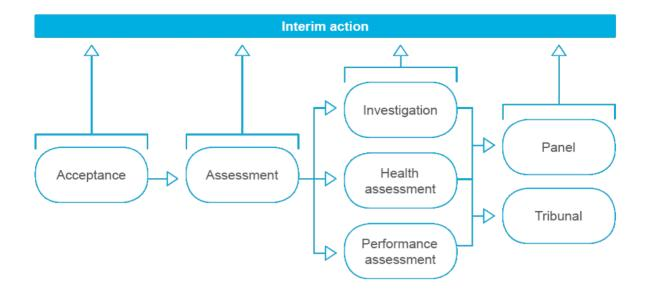
Table 6: Stage of open notifications at the end ofthe latest quarter

Stage	WA	National	% of national
Assessment	166	1,285	13%
Investigation	325	2,054	16%
Health Assessment	16	177	9%
Performance Assessment	7	51	14%
Referred to a Panel	10	27	37%
Referred to a Tribunal	64	343	19%
Total	588	3,937	15%

Table 7: Change in open notifications, bynumber and percentage

Status	WA	National
Open at Start of Quarter	536	4,067
Received	278	1,949
Closed	234	2,079
Open at end of quarter	588	3,937
Change (no.)	↑ 52	↓ (130)
Change (%)	↑ 10%	⊥ (3%)

Note: Where a practitioner changes their PPP during the reporting period, this is not reported as a closure.



Interim actions

Notifications identify concerns about a practitioner. From the time that we first receive a notification, we evaluate the types and magnitude of risks that a practitioner might pose to the public. This has a significant influence on how we manage the notification.

If a notification discloses a serious risk to the public, National Boards have the power to take interim action (this is known as immediate action in the National Law). They follow the principles of procedural fairness by informing the health practitioner, who has the opportunity to make submissions to the National Board.

Nevertheless, these interim actions can occur with or without the cooperation of the health practitioner. They can take place at any time once the notification has been received. They do not end the matter – they protect the public while the orderly process of managing the notification continues.

As a result of an interim action, National Boards can:

- accept an undertaking by the health practitioner
- impose conditions on the health practitioner's registration
- suspend the registration of the health practitioner pending further investigation
- accept the surrender of registration by the health practitioner.

Changes to registration as a result of interim action are published to the online register of practitioners. Table 8 shows the outcome of interim actions taken by National Boards in the latest quarter.

Table 9 shows the median time taken for such actions. Median time is the measure used to allow international comparisons.

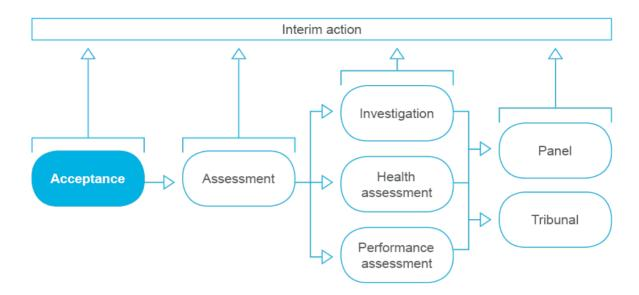
Table 8: Interim actions taken, by outcome

Outcome	WA	National	% of national
			national
Board accepts undertaking by the practitioner	4	26	15%
Board imposes conditions on practitioner's registration	1	30	3%
Board suspends practitioner	4	25	16%
Practitioner surrenders registration		1	0%
Total	9	82	11%

Table 9: Interim actions taken, by time frame

Time Frame	WA	National
Median days	6	8
Note:		

Median time is calculated from the time that AHPRA identifies information that suggests interim action might be necessary. It ends when the National Board decides to take interim action, having first allowed the practitioner a reasonable time to show cause as to why the proposed action is or is not necessary.



Acceptance

When accepting a notification, AHPRA appraises:

- whether or not the notification relates to a person who is a health practitioner or a student registered by the Board
- whether or not the notification relates to a matter that is a ground for notification, and
- whether or not the notification could also be made to a health complaints entity.

This reflects the requirements of the National Law, and is known as a preliminary assessment.¹

Nationally, during the quarter, over 97% of these preliminary assessments were completed within the 60 days required by the National Law.

A list of the health complaints entities in each state and territory is outlined below in Table 10.

If the notification isn't about a registered health practitioner, or doesn't relate to a ground for notification, then it can't be accepted for management by AHPRA. Table 11 shows the number of notifications which were accepted, by profession, in the latest quarter.

Table 12 shows how many notifications were accepted for management by AHPRA and how many were not accepted in the latest quarter.

¹ The Health Practitioner Regulation National Law, as in force in each state and territory.

Table 10: Health complaints entities in each state and territory

State/territory	Health complaints entity
New South Wales	Health Care Complaints Commission
Australian Capital Territory	ACT Human Rights Commission
Northern Territory	Health and Community Services Complaints Commission
Queensland	Office of the Health Ombudsman
South Australia	Health and Community Services Complaints Commission
Tasmania	Health Complaints Commissioner
Victoria	Office of the Health Services Commissioner
Western Australia	Health and Disability Services Complaints Office

Table 11: Notifications considered foracceptance, by profession

Profession	WA	National	% of national
Aboriginal and Torres Strait Islander Health Practitioner			
Chinese Medicine Practitioner		15	0%
Chiropractor	2	16	13%
Dental Practitioner	35	216	16%
Medical Practitioner	154	1,401	11%
Medical Radiation Practitioner	1	7	14%
Midwife	3	21	14%
Nurse	63	454	14%
Occupational Therapist		11	0%
Optometrist	2	10	20%
Osteopath		12	0%
Paramedicine		6	0%
Pharmacist	13	81	16%
Physiotherapist	2	31	6%
Podiatrist	3	17	18%
Psychologist	25	141	18%
Not yet coded*	5	177	3%
Total	308	2,616	12%

Note:

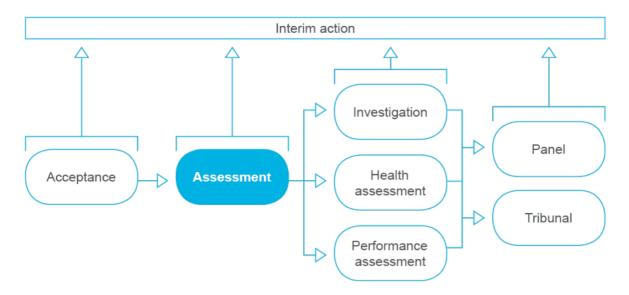
This report provides a snapshot of a point in time. Details of the notification may not have been entered into the system or were not available at that time.

Table 12: Outcome of acceptance process

Outcome	WA	National	% of national
Accepted for management by AHPRA	271	1,891	14%
Not Accepted as a notification	35	730	5%
Total	306	2,621	12%

Note:

Matters can include notifications as well as statutory offences.



Assessment

AHPRA conducts an assessment to see if the concerns raised can be quickly and easily addressed. If not, it aims to make sure they are dealt with in the most effective way possible.

AHPRA may ask the person who made the notification for more information. It will usually send the health practitioner a copy of the notification and ask them to respond. This is not done if it would:

- prejudice an investigation
- place a person's safety at risk, or
- place a person at risk of intimidation.

AHPRA then passes on all relevant information to the National Board so it can make a decision about what to do. National Boards have the power to:

- take no further action
- caution the practitioner
- accept an undertaking from the practitioner
- impose conditions on the practitioner's registration
- refer the matter to another entity
- investigate the matter further
- require the practitioner to undergo a health or performance assessment
- refer the matter for hearing by a panel, or
- refer the matter for hearing by a tribunal.

Information about these potential outcomes is available at <u>www.ahpra.gov.au/Notifications/The-notifications-process/Possible-outcomes</u>.

We aim to complete assessments within 60 days, but the process can take longer if a National Board proposes to caution the practitioner, impose conditions on a practitioner's registration or accept an undertaking from a practitioner. In those circumstances, a final decision cannot be made until a practitioner has an opportunity to *show cause* as to why the National Board should or should not proceed with its proposal.

Table 13 shows the number of assessments completed, by profession.

Table 14 shows the timeliness of the completion of the assessment.

Table 15 shows the outcomes of the assessments completed.

Table 16 shows how long assessments that were open at the end of the latest quarter had been open.

Table 13: Assessments completed, by profession

Profession	WA	National	% of national
Aboriginal and Torres Strait Islander Health Practitioner		2	0%
Chinese Medicine Practitioner		12	0%
Chiropractor	2	14	14%
Dental Practitioner	21	150	14%
Medical Practitioner	104	885	12%
Medical Radiation Practitioner		9	0%
Midwife	2	20	10%
Nurse	53	420	13%
Occupational Therapist		8	0%
Optometrist	1	8	13%
Osteopath		5	0%
Paramedicine			
Pharmacist	9	104	9%
Physiotherapist	2	15	13%
Podiatrist	1	15	7%
Psychologist	16	122	13%
Not yet coded*	2	9	22%
Total	213	1,798	12%

Table 15: Assessments completed, by outcome

Outcome	WA	National	% of national	
Outcome of decision to close the notification				
No further action	100	971	10%	
Board cautions practitioner	5	72	7%	
Board accepts undertaking by the practitioner		4	0%	
Board imposes conditions on practitioner's registration	1	47	2%	
Assessment to be done by health complains entity		61	0%	
Other	1	9	11%	
Outcome of decisio	n to take the	e notificatio	n further	
Investigation by AHPRA	103	601	17%	
Health or Performance Assessment	3	27	11%	
Referral to a panel				
Referral to a tribunal				
Other		6	0%	
Total	213	1,798	12%	

Note:

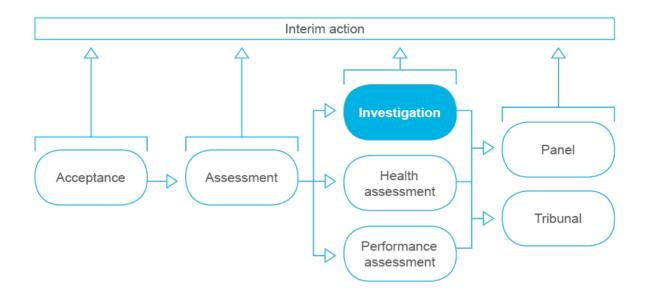
*This report provides a snapshot of a point in time. Details of the notification may not have been entered into the system or were not available at that time.

Table 14: Assessments completed, by time frame

Time frame	WA	National	% of national
			national
Completed in <= 60 days	144	1,042	14%
Completed in > 60 days but <= 90 days	51	383	13%
Completed in > 90 days	18	373	5%
Completed following a show cause processed	6	146	4%
Total	213	1,798	12%

Table 16: Assessments open at the end of thelatest quarter, by time frame

Time frame	WA	National	% of national
0-60 Days	111	780	14%
61-90 Days	24	172	14%
90 Days & Above	26	243	11%
Subject to a show cause process	5	90	6%
Total	166	1,285	13%



Investigation

A National Board may decide to investigate a health practitioner or student if it receives a notification or for any other reason believes that:

- the practitioner or student has, or may have, an impairment
- the way the practitioner practises is, or may be, unsatisfactory
- the practitioner's conduct is, or may be, unsatisfactory.

Not every notification lodged is investigated, and not every investigation arises from a notification. A National Board has the power to initiate an investigation without a notification. It might do this when it becomes concerned about a practitioner through information that is in the public domain, or when information about a practitioner is revealed in an investigation about another practitioner.

A National Board may also conduct an investigation to ensure that a practitioner or student is complying with conditions imposed on their registration or an undertaking given by the practitioner or student to the Board.

After an investigation, a National Board may decide to:

- take no further action
- caution the practitioner
- accept an undertaking from the practitioner
- impose conditions on the practitioner's registration
- refer the matter to another entity
- require the practitioner to undergo a health or performance assessment
- refer the matter for hearing by a panel, or
- refer the matter for hearing by a tribunal.

We aim to complete investigations in under six months. But sometimes gathering the information needed to complete the investigation is complex, and the investigation takes longer. All investigations are reviewed at six, nine and 12 months to make sure that the information we are gathering is necessary to resolve the investigation.

Table 17 shows the number of the investigations completed in the latest quarter, by profession.

Table 18 shows the timeliness of those completed investigations.

Table 19 shows the outcomes of the investigations completed in the latest quarter.

Table 20 shows how long investigations that were open at the end of the latest quarter had been open.

Table 17: Investigations completed, by profession

Profession	WA	National	% of national
Aboriginal and Torres Strait Islander Health Practitioner			
Chinese Medicine Practitioner		1	0%
Chiropractor	4	15	27%
Dental Practitioner	11	37	30%
Medical Practitioner	56	507	11%
Medical Radiation Practitioner		3	0%
Midwife	3	14	21%
Nurse	35	193	18%
Occupational Therapist		3	0%
Optometrist	1	2	50%
Osteopath		3	0%
Paramedicine			
Pharmacist	6	40	15%
Physiotherapist		9	0%
Podiatrist		5	0%
Psychologist	4	37	11%
Not yet coded*	1	2	50%
Total	121	871	14%

Note: *This report provides a snapshot of a point in time. Details of the notification may not have been entered into the system or were not available at that time.

Table 18: Investigations completed, by time frame

Time frame	WA	National	% of national
Completed in <= 6 months	37	291	13%
Completed in 6 months but <= 12 months	37	240	15%
Completed in 12 months but <= 18 months	31	171	18%
Completed in > 18 months	16	169	9%
Total	121	871	14%

Table 19: Investigations completed, by outcome

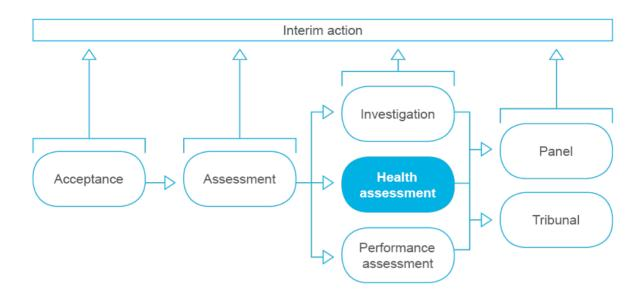
Outcome	WA	National	% of national		
Outcome of decision to close the notification					
No further action	58	536	11%		
Board cautions practitioner	20	88	23%		
Board accepts undertaking by the practitioner	2	22	9%		
Board imposes conditions on practitioner's registration	20	100	20%		
Other	1	4	25%		
Outcome of o	decision to ta	ake the notific	ation further		
Health or Performance Assessment	5	40	13%		
Referral to a panel	3	10	30%		
Referral to a tribunal	11	63	17%		
Other	1	8	13%		
Total	121	871	14%		

Table 20: Investigations open at the end of the latest quarter, by time frame

Time frame	WA	National	% of national
Completed in <= 6 months	184	1,046	18%
Completed in 6 months but <= 12 months	81	481	17%
Completed in 12 months but <= 18 months	37	265	14%
Completed in > 18 months	23	262	9%
Total	325	2,054	16%

Note:

Interim action may be taken at any time during the notifications process, including the investigation stage, to protect the public from a practitioner who poses a serious risk to the public.



Health assessment

A National Board may require a health practitioner or student to undergo a health assessment if it believes that the practitioner or student has or may have an impairment that affects their capacity to practise.

The results of the health assessment are discussed with the health practitioner. This allows an honest discussion of any adverse findings, and ways to deal with them. It also gives the health practitioner the chance to discuss any recommendations made by the assessor.

After a health assessment, a National Board may decide to:

- take no further action
- caution the practitioner
- accept an undertaking from the practitioner
- impose conditions on the practitioner's registration
- refer the matter to another entity
- investigate the matter further
- require the practitioner to undergo a performance assessment
- refer the matter for hearing by a panel, or
- refer the matter for hearing by a tribunal.

Table 21 shows the number of health assessments completed in the latest quarter, by profession.

Table 22 shows the timeliness of those health assessments completed.

Table 23 shows the outcomes of the health assessments completed in the latest quarter.

Table 24 shows the timeliness of those health assessments open at the end of the latest quarter.

Table 21: Health assessments completed, byprofession

Profession	WA	National	% of national
Aboriginal and Torres Strait Islander Health Practitioner			
Chinese Medicine Practitioner			
Chiropractor			
Dental Practitioner		2	0%
Medical Practitioner	6	22	27%
Medical Radiation Practitioner			
Midwife	1	1	100%
Nurse	3	43	7%
Occupational Therapist	1	1	100%
Optometrist			
Osteopath			
Paramedicine			
Pharmacist	1	3	33%
Physiotherapist		5	0%
Podiatrist			
Psychologist	1	4	25%
Not yet coded*		1	0%
Total	13	82	16%

Note:

*This report provides a snapshot of a point in time. Details of the notification may not have been entered into the system or were not available at that time.

Table 22: Health assessments completed, by time frame

Time frame	WA	National	% of national
0-6 Months	8	28	29%
6 Months & Above	5	54	9%
Total	13	82	16%

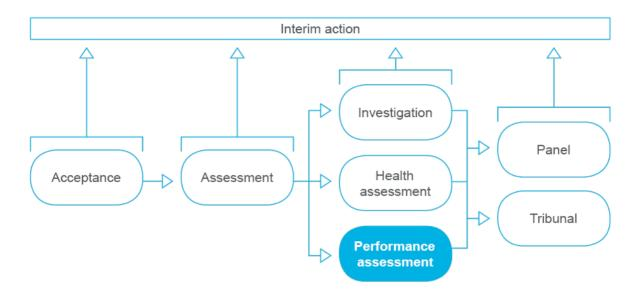
Table 23: Health assessments completed, by outcome

Outcome	WA	National	% of national
Outcome of decisi	ion to close	the notificatio	n
No further action	4	26	15%
Board cautions practitioner		3	0%
Practitioner surrenders registration			
Board accepts undertaking by the practitioner		5	0%
Board imposes conditions on practitioner's registration	6	35	17%
Other			
Outcome of decision	to take the i	notification fu	rther
Investigation by AHPRA	2	11	18%
Referral to a panel			
Referral to a tribunal	1	2	50%
Other			
Total	13	82	16%

Table 24: Health assessments open at the end ofthe latest quarter, by time frame

Time frame	WA	National	% of national
Open for <= 6 months	12	121	10%
Open for > 6 months	4	56	7%
Total	16	177	9%

Note: Interim action may be taken at any time during the notifications process, including the health assessment stage, to protect the public from a practitioner who poses a serious risk to the public.



Performance assessment

A National Board may require a health practitioner to have a performance assessment if it believes that the way they practise is or may be unsatisfactory.

A performance assessment is an assessment of the knowledge, skill, judgement and care shown by a health practitioner in their work. It is carried out by one or more independent health practitioners who are not Board members.

The results of the performance assessment are discussed with the health practitioner. This allows an honest discussion of any adverse findings, and ways to deal with them. It also gives the health practitioner the chance to discuss any recommendations for upskilling, education, mentoring or supervision made by the assessor.

After a performance assessment, a National Board may decide to:

- take no further action
- caution the practitioner
- accept an undertaking from the practitioner
- impose conditions on the practitioner's registration
- refer the matter to another entity
- investigate the matter further
- require the practitioner to undergo a health assessment
- refer the matter for hearing by a panel, or
- refer the matter for hearing by a tribunal.

Table 25 shows the number of performance assessments completed in the latest quarter, by profession.

Table 26 shows the timeliness of those performance assessments completed.

Table 27 shows the outcomes of the performance assessments completed in the latest quarter.

Table 28 shows the timeliness of those performance assessments open at the end of the latest quarter.

Table 25: Performance assessments completed,by profession

Profession	WA	National	% of national
Aboriginal and Torres Strait Islander Health Practitioner			
Chinese Medicine Practitioner			
Chiropractor			
Dental Practitioner		3	0%
Medical Practitioner	2	8	25%
Medical Radiation Practitioner			
Midwife			
Nurse		7	0%
Occupational Therapist			
Optometrist			
Osteopath			
Paramedicine			
Pharmacist			
Physiotherapist			
Podiatrist		1	0%
Psychologist		1	0%
Not yet coded*			
Total	2	20	10%

Table 27: Performance assessments completed,by outcome

Outcome	WA	National	% of national
Outcome of decision	to close the	notification	n
No further action		8	0%
Board cautions practitioner		1	0%
Board accepts undertaking by the practitioner		3	0%
Board imposes conditions on practitioner's registration		5	0%
Other			
Outcome of decision to	take the not	ification fur	ther
Investigation by AHPRA	2	3	67%
Referral to a panel			
Referral to a tribunal			
Other			
Total	2	20	10%

Table 26: Performance assessments completed,by time frame

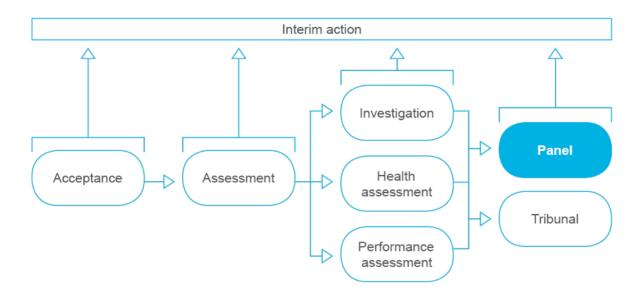
Time frame	WA	National	% of national
0-6 Months	1	7	14%
6 Months & Above	1	13	8%
Total	2	20	10%

Table 28: Performance assessments open at the end of the latest quarter, by time frame

Time frame	WA	National	% of national
0-6 Months	3	31	10%
6 Months & Above	4	20	20%
Total	7	51	14%

Note:

Interim action may be taken at any time during the notifications process, including the performance assessment stage, to protect the public from a practitioner who poses a serious risk to the public.



Panel hearing

A National Board can refer a matter to a health panel or a performance and professional standards panel.

A health panel is formed if a National Board believes that a health practitioner or student has, or may have, an impairment that impairs their ability to practise.

A performance and professional standards panel is formed if a National Board believes that the way a health practitioner practises is, or may be, unsatisfactory, or that the health practitioner's professional conduct is, or may be, unsatisfactory.

The data presented below encompasses data about both health panels and performance and professional standards panels.

Table 29 shows the number of panel hearings completed in the last quarter, by profession.

Table 30 shows the timeliness of the panel hearings completed in the last quarter.

Table 31 shows the outcomes of panel hearings completed in the last quarter.

Table 29: Panel hearings completed, byprofession

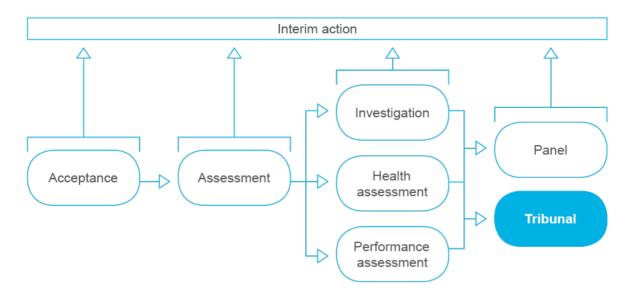
Profession	WA	National	% of national
Aboriginal and Torres Strait Islander Health Practitioner			
Chinese Medicine Practitioner			
Chiropractor			
Dental Practitioner			
Medical Practitioner	1	11	9%
Medical Radiation Practitioner			
Midwife			
Nurse	1	6	17%
Occupational Therapist			
Optometrist			
Osteopath			
Paramedicine			
Pharmacist		1	0%
Physiotherapist			
Podiatrist			
Psychologist		1	0%
Not yet coded*			
Total	2	19	11%

Table 31: Panel hearings completed, by outcome

Outcome	WA	National	% of national
Outcome of decision	to close the	notification	
No further action			
Board cautions practitioner	1	3	33%
Reprimand		1	0%
Practitioner surrenders registration			
Board suspends practitioner			
Board accepts undertaking by the practitioner			
Board imposes conditions on practitioner's registration		8	0%
Other			
Outcome of decision to	take the noti	fication furt	her
Investigation by AHPRA	1	4	25%
Health or Performance Assessment			
Referral to a tribunal		3	0%
Other			
Total	2	19	11%

Table 30: Panel hearings completed, by time frame

Time frame	WA	National	% of national
Completed in <= 6 months	1	8	13%
Completed in > 6 months	1	11	9%
Total	2	19	11%



Tribunal hearing

A National Board can refer a matter to a tribunal for hearing. This happens only when the allegations involve the most serious unprofessional conduct, known as professional misconduct, and when a National Board believes suspension or cancellation of the practitioner's registration may be warranted.

Each state and territory has its own independent tribunal as listed in Table 32.

State/territory	Health complaints entity
New South Wales	Civil and Administrative Tribunal
Australian Capital Territory	Civil and Administrative Tribunal
Northern Territory	Health Professional Review Tribunal
Queensland	Civil and Administrative Tribunal
South Australia	Health Practitioners Tribunal
Tasmania	Health Practitioners Tribunal
Victoria	Civil and Administrative Tribunal
Western Australia	State Administrative Tribunal

In the future, we plan to report on performance measures about timeframes for preparing matters for submission to a tribunal, once that decision has been made by a National Board.

Statutory offence management

It is illegal for anybody who is not a registered health practitioner to pretend to be, or to carry out clinical actions as if they were, a registered health practitioner.

It is illegal for health practitioners to advertise in certain ways, and it is illegal for anyone to incite or induce a health practitioner to act in an unprofessional way.

These sorts of offences are called 'statutory offences'. AHPRA and the National Boards take complaints about statutory offences seriously, as they are responsible for making sure that only practitioners who have the skills and qualifications to provide care are registered to practise.

Statutory offences are managed by AHPRA and Boards under a different part of the National Law to notifications. As such, statutory offences are reported separately from notifications in this report.

Table 33 shows the statutory offence matters completed in the latest quarter, by profession.

Table 34 shows the type of statutory offence matters completed during the latest quarter, by type.

Table 35 shows the outcomes of the statutory offence matters completed in the latest quarter.

Table 36 shows the number of statutory offences open at the end of the latest quarter

Table 33: Statutory offences completed, byprofession

Profession	WA	National	% of National
Aboriginal and Torres Strait Islander Health Practitioner			
Chinese Medicine Practitioner		8	0%
Chiropractor		6	0%
Dental Practitioner		8	0%
Medical Practitioner	3	25	12%
Medical Radiation Practitioner			
Midwife			
Nurse		10	0%
Occupational Therapist		2	0%
Optometrist		1	0%
Osteopath			
Paramedicine			
Pharmacist		2	0%
Physiotherapist		4	0%
Podiatrist			
Psychologist	4	22	18%
No Profession		3	0%
Total	7	91	8%

Note:

The designation 'No Profession' can include persons falsely claiming to be a registered health practitioner.

Table 34: Statutory offences completed, by type

Туре	WA	National	% of national
Falsely claiming to be a registered health practitioner	5	62	8%
Carrying out acts that only a registered health practitioner should do		1	0%
Breach of laws on advertising	1	18	6%
Directing or inciting a health practitioner to act in an unprofessional way	1	4	25%
Other offence		6	0%
Total	7	91	8%

Note:

Other offence can relate to offences under schedules 5 and 6 of the National Law.

Table 35: Statutory offences completed, by outcome

Outcome	WA	National	% of national				
Outcome where offence not prosecuted							
Health practitioner complies with demand for action by Board	1	22	5%				
Board refers matter to another entity	2	11	18%				
Managed under advertising compliance strategy		5	0%				
Referred for management as a notification		2	0%				
No action taken	4	47	9%				
Outcome where offence prosecuted							
Not guilty - acquitted							
Guilty – no conviction – not fined							
Guilty – no conviction – fined							
Guilty – conviction recorded – fined		4	0%				
Total	7	91	8%				

Table 36: Open statutory offences at the endof the latest quarter

Open	WA	National	% of national	
Total	1	174	<1%	

Monitoring and compliance management

AHPRA monitors health practitioners and students with restrictions on their registration, or whose registration has been suspended or cancelled. This helps protect the public and manage risk to patients.

Our monitoring and compliance program ensures that we know which practitioners are complying with restrictions on their registration and which are not. It also confirms that the health practitioner or student whose registration has been suspended or cancelled is not practising their profession.

Restrictions can be placed on a practitioner's registration through a number of different mechanisms, including for example as an outcome of a notification or an application for registration.

When we monitor restrictions on a health practitioner we call it a monitoring case. Each monitoring case is assigned to one of five streams as follows:

Health: The practitioner or student is being monitored because they have a physical or mental impairment, disability, condition or disorder (including substance abuse or dependence). See the AHPRA glossary.

Performance: The practitioner is being monitored to ensure they practise safely and appropriately while demonstrated deficiencies in their knowledge, skill, judgement or care in the practise of their profession are addressed.

Conduct: The practitioner is being monitored to ensure they practise safely and appropriately following consideration of their criminal history, or they have demonstrated a lesser standard of professional conduct than expected.

Suitability/eligibility: The practitioner is being monitored because they:

- do not hold an approved or substantially equivalent qualification in the profession
- lack the required competence in the English language
- do not meet the requirements for recency of practice, or
- do not fully meet the requirements of any other approved registration standard.

Prohibited practitioner/student: the person is being monitored because they have been suspended or their registration has been cancelled.

A National Board may impose restrictions on a health practitioner with a PPP of NSW. Restrictions that are monitored in a Health, Performance or Conduct stream are transferred to the Health Professional Councils Authority in NSW for ongoing monitoring. Until the transfer of the monitoring case occurs, AHPRA is accountable for the monitoring case to ensure public safety.

Suitability/eligibility stream cases about a health practitioner with a PPP of NSW, are monitored by AHPRA.

Further information about these streams in available at <u>http://www.ahpra.gov.au/Registration/Monitoring-and-compliance.aspx</u>.

Table 37 shows the monitoring cases open at the end of the latest quarter, by profession.

Table 38 shows the monitoring cases open at the end of the latest quarter, by monitoring stream.

Table 39 shows the monitoring cases open at the end of the latest quarter in the jurisdiction, by profession and stream.

Profession	ACT	NSW	NT	QLD	SA	TAS	VIC	WA	No PPP	National
Aboriginal and Torres Strait Islander Health Practitioner		11	5	14	2		4	27		63
Chinese Medicine Practitioner	23	556	2	116	37	2	71	65	30	902
Chiropractor	1	4	1	8	5	1	13	10		43
Dental Practitioner	2	8	2	28	13	5	41	28	2	129
Medical Practitioner	26	227	26	244	99	29	270	154	28	1,103
Medical Radiation Practitioner	2	19		35	14	4	20	10	6	110
Midwife	3	14	1	18	5	1	27	17	26	112
Nurse	16	132	19	299	181	34	303	148	41	1,173
Occupational Therapist		9	2	14	7	1	17	7	1	58
Optometrist		5		6			10	1	1	23
Osteopath		1					7			8
Paramedicine										0
Pharmacist	3	27	1	29	11	5	50	16	16	158
Physiotherapist	1	6	1	9	10	2	22	10	4	65
Podiatrist	1	1		10	1		9	4		26
Psychologist	2	15	4	30	14	3	54	26	1	149
Total	80	1,035	64	860	399	87	918	523	156	4,122

Table 37: Monitoring cases open at the end of the latest quarter, by profession

Note: 1. Practitioners who do not have a PPP have typically maintained their registration in Australia but are not currently in Australia. 2. A monitoring case may be created as a result of the orders of a Tribunal. The person being monitored may not be registered and is being monitored to provide evidence as to whether or not they should be registered in the future.

Table 38: Number of monitoring cases open atthe end of the latest quarter, by monitoring stream

Stream	WA	National	% of national
Health	72	531	14%
Performance	71	529	13%
Conduct	40	262	15%
Prohibited Practitioner/Student	35	281	12%
Suitability / Eligibility	305	2,519	12%
Total	523	4,122	13%

Table 39: Number of WA monitoring cases open at the end of the latest quarter, by monitoring stream and profession

Profession	Health	Performance	Conduct	Prohibited Practitioner/Student	Suitability / Eligibility	WA Total
Aboriginal and Torres Strait Islander Health Practitioner					27	27
Chinese Medicine Practitioner					65	65
Chiropractor	2		1	2	5	10
Dental Practitioner	1	13	3	2	9	28
Medical Practitioner	30	39	12	8	65	154
Medical Radiation Practitioner	1				9	10
Midwife		1			16	17
Nurse	32	11	12	17	76	148
Occupational Therapist	1				6	7
Optometrist					1	1
Osteopath						
Paramedicine						
Pharmacist	4		4	2	6	16
Physiotherapist			1	1	8	10
Podiatrist		2	1		1	4
Psychologist	1	5	6	3	11	26
Total	72	71	40	35	305	523

Australian Health Practitioner Regulation Agency

GPO Box 9958 in your capital city

www.ahpra.gov.au

Australian Capital Territory

Level 2 103-105 Northbourne Ave Turner ACT 2612

New South Wales

Level 51 680 George St Sydney NSW 2000

Northern Territory

Level 5 22 Harry Chan Ave Darwin NT 0800

Queensland

Level 18 179 Turbot St Brisbane QLD 4000

South Australia

Level 11 80 Grenfell St Adelaide SA 5000

Tasmania

Level 5 99 Bathurst St Hobart TAS 7000

Victoria

Level 8 111 Bourke St Melbourne VIC 3000

Western Australia

Level 1 541 Hay St Subiaco WA 6008

[™]twitter.com/ahpra

f facebook.com/ahpra.gov.au

Copyright

(C) Australian Health Practitioner Regulation Agency ('**AHPRA**'). These materials are copyright. Apart from any fair dealing for the purpose of private study, research, criticism or review, as permitted under the Copyright Act, no part may be reproduced without written permission.

AHPRA provides these materials for information only. Use at your own risk.